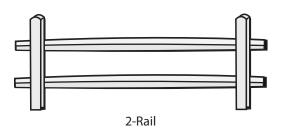
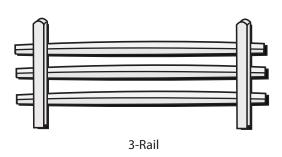
Split Rail





- Locust Posts
- Spruce, Hemlock or Hardwood Rails
 -or-
- Pressure Treated Post & Rail
- Green & Black Welded Wire

AUTHORIZED INDEPENDENT COUNTRY ESTATE DEALER





Uwchland, PA

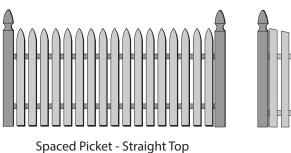


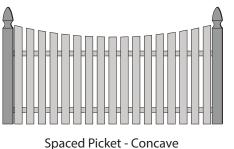
WOOD SELECTION

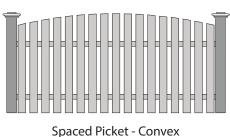
CUSTOM WOOD FENCE SELECTION

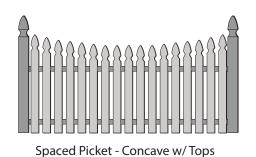
Panels are made from Western Red Cedar, Northern White Cedar, or Pressure Treated Southern Pine.

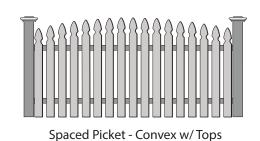
Spaced Picket*†



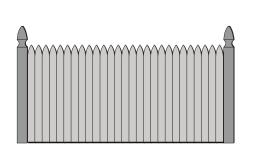




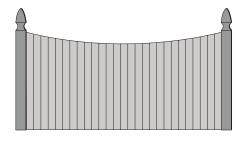




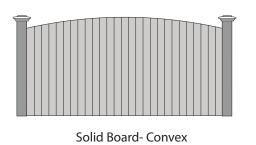
Solid Board*†




Solid Board - Straight Top

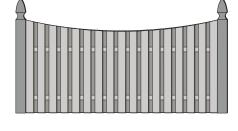


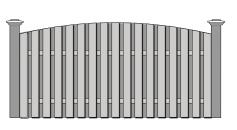
Solid Board-Concave



Shadow Box*†





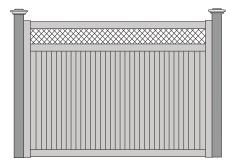


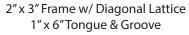
Shadow Box - Straight Top

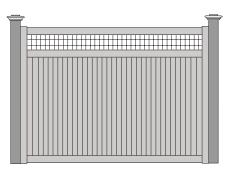
Shadow Box - Concave

Shadow Box - Convex

Lattice Top[†]





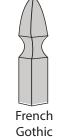


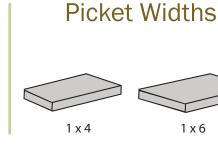
2" x 3" Frame w/ Square Lattice 1" x 6" Tongue & Groove

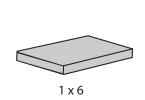
Options



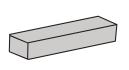















2 x 3


2 x 4

Picket Tops




Flat Top





Dog Ear (WRC standard top)





* All styles are available with choice of picket tops.